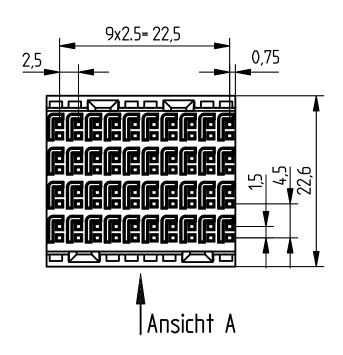
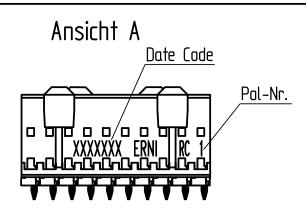
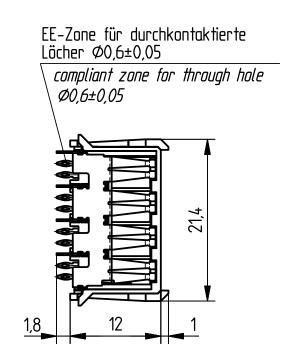
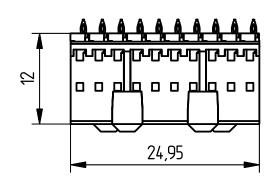


•= bestückt - assembled

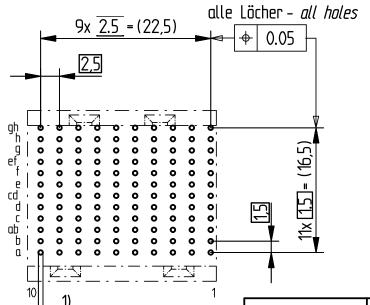








Lochbild für Leiterplatte (Bestückungsseite) Board hole pattern (component mounting side)



1) Ø0,6±0,05 Durchmesser des metallisierten Loches Ø0,6±0,05 diameter of finished plated-through hole

 ϕ 0,7±0,02 Bohrungsdurchmesser des Loches ϕ 0,7±0,02 diameter of drilled hole

Schichtaufbau im metallisierten Loch siehe Zeichnung 114406 *Metal plating of plated-through hole*

see drawing 114406

V:00066274.SZA

15.07.2008

Date

Index

EE 134883 15 mm natur Anschluß Ident.-Nr. Abstand Leiterplatte / board to board distance Gehäusefarbe / housing colour termination Information: **Tolerances** $\ominus \Phi$ All Dimensions in mm Subject to modification without All rights reserved.
Only for information.
To insure that this is the latest ERmetZD 15 Federl. gerade 4-10 prior notice. Drawing will not be updated. version of this drawing, please contact one of the ERNI companies ERmetZD 15 Fem.Con. 4-10 before using. 134969 ERNI www.ERNI.com

ERMEZT

Mouser Electronics

Authorized Distributor

Click to View Pricing, Inventory, Delivery & Lifecycle Information:

ERNI Electronics:

134883