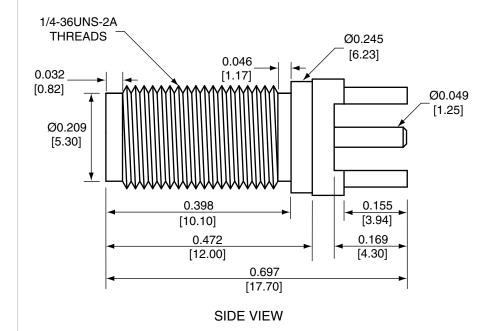
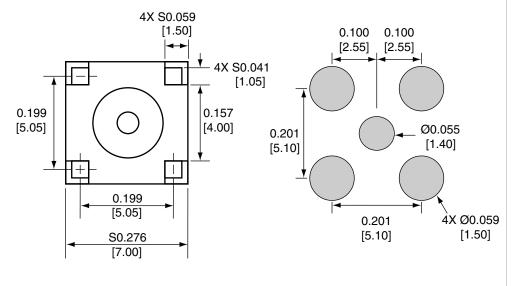
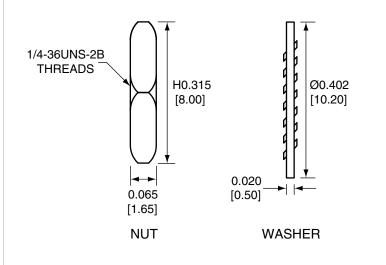
Description	Material	Finish
Body	Brass	Nickel
Socket	Brass	Gold
Insulation	PTFE	N/A
Washer	Brass	Nickel
Nut	Brass	Nickel

REVISIONS			
REV	DESCRIPTION	DATE	APPV
В	Added Nut and Washer	2/18/10	CJ
С	Updated footprint and dimensions; Added new title block	2-JUL-12	SAH







NOTES: (UNLESS OTHERWISE SPECIFIED)

- 1. ALL DIMENSIONS ARE IN INCHES [mm].
- 2. DIMENSIONS APPLY AFTER FINISHING.
- 3. MANUFACTURE TO BE COMPLIANT WITH EU ROHS DIRECTIVE.
- 4. SAFETY BREAK ALL SHARP CORNERS AND EDGES .02 MAXIMUM.

WARNING: THIS DRAWING CONTAINS PROPRIETARY INFORMATION THAT IS THE SOLE PROPERTY OF LINX TECHNOLOGIES, AND SHALL BE TREATED AS SUCH. NO DISCLOSURE OR REPRODUCTION OF THIS DOCUMENT IS PERMITTED, IN WHOLE OR IN PART, WITHOUT THE EXPRESS WRITTEN PERMISSION OF LINX TECHNOLOGIES OR ITS DESIGNATED AGENTS.

**BACK VIEW** 

DESIGNATED AGENTS.

MATERIAL:

TOLERANCES:
.020 [0.50] -200 [5.00] = ±.008 [0.20]
.200 [5.00] -1.200 [30.00] = ±.016 [0.40]
1.20 [30.0] -4.75 [120.0] = ±.024 [0.60]
4.75 [120.0] -12.40 [315.0] = ±.040 [1.0]

ANGLES: ±1°

ANGLES: ±1°

ANGLES: ±1°

ANGLES: ±1°

ANGLES: ±1°

DRAWN: B.MURPHY DT: 2-JUL-12

**ENGR: S.HOGAN** 

Linx Linx

159 ORT LANE MERLIN, OR 97532

SMA FEMALE PCB MOUNT EXTENDED

RECOMMENDED FOOTPRINT

| DT: 2-JUL-12 | SCALE: 2:1 | DO NOT SCALE DRAWING | SHEET 1 OF 1