Features

- Universal AC Input (85-264VAC)
- Long 7 Year Warranty
- Protections: SCP, OVP, OCP, OTP
- 100% Full Load burn-in test
- DC OK Indicator LED with Relay Contacts
- cooling by free air convection, 5000m operation
- UL, CSA & CE certified with CB Report

Description

This DIN-rail mounted power supply uses high reliability components to give a long, trouble-free life. The power supply can be end mounted to save space or side mounted for use in low-profile cabinets. Relay contacts simplify DC OK monitoring and the units can be deliver 80W start-up power. The REDIN series is fully certified for industrial use and carries a 7-year warranty.

Selection Guide						
Part Number	Input Voltage Range (VAC)	Output Voltage (VDC)	Output Trimming Voltage (VDC)	Rated Current (A)	Efficiency typ. (%)	Max. Capacitive Load (µF)
REDIN60-12	85-264	12	12-15	5.0	85	18800
REDIN60-24	85-264	24	24-28	2.5	86	4700

* add suffix /NR for versions without relay

Specifications (measured at TA= 25°C, 230VAC, full load and after warm up)

BASIC CHARACTERISTI	CS			
Parameter	Condition	Min.	Тур.	Max.
Input Voltage Range	all operating conditions	85VAC		264VAC
max. Input Voltage	max. 1 second			300VAC 375VDC
Output Voltage Adjustment (Factory Setting) ⁽¹⁾	12Vout 24Vout	12-15VDC (12V±5%) 24-28VDC (24V±5%)		,
Input Current	full load, 115VAC full load, 230VAC			1.8A 1.0A
absolute max. Input Current	cold start at 25°C, 115VAC cold start at 25°C, 230VAC			40A 60A
No Load Power Consumption	standard (with Relay) /NR option (no Relay)			<1000mW <500mW
Leakage Current	240VAC		<1.0mA	
Start Up time	cold start, 230VAC		500ms	1000ms
Rise time	cold start, 230VAC		20ms	
Hold-up time	full load, 115VAC full load, 230VAC		20ms 50ms	
Input Frequency		47kHz		63kHz
Efficiency		ç	see Selection Gui	de
Output Ripple and Noise ⁽²⁾	12Vout 24Vout		60mVp-p 75mVp-p	
Over Load	all operating conditions		140% for	5 seconds max.
Notes:				
Note1: For more details refe	er to Vadj. Derating Graph			
Note2: Ripple and Noise are	e measured at 20MHz bandwidth by us	sing a 12" twisted	l pair-wire terminat	ed with 0.1µF &
47µF parallel capac	itor.			
	continued on next p	age		



REDIN60

60 Watt DIN-Rail Power Supply





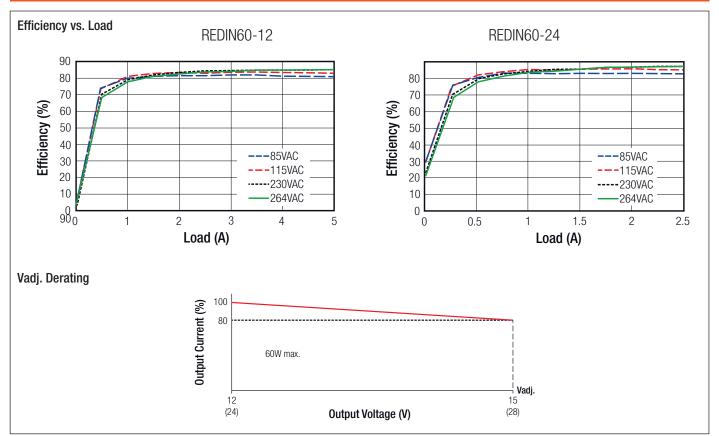


CB-Report UL-60950-1 Certified UL-508 Certified IEC-60950-1 Certified EN-60715 Compliant EN-50022 Compliant CSA C22.2 No. 60950-1-07 Certified

Refer to Applications Notes

REDIN60 Series

Specifications (measured at TA= 25°C, 230VAC, full load and after warm up)



Parameter		Condition	Value
Line Voltage Regulation			±0.1 typ. / ±1% max.
Load Voltage Regulation			±0.1 typ. / ±1% max.
Transient Response (3)		12Vout (step load change: 2.5A - 5.0A) 24Vout (step load change: 1.25A - 2.5A)	±5% typ. ±5% typ.
Dwell Time			100Hz & 1kHz 50% duty
Slew Rate			0.5A / μs
	Notes:		
	Note3: Trans	sient Response + E-CAP loading 3300µF. Other specs with resistive loa	d only.

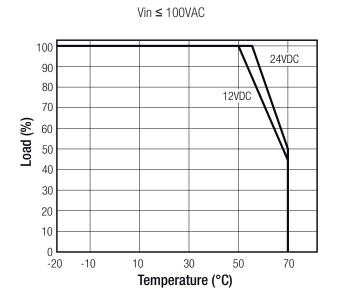
PROTECTION		
Parameter	Condition	Value
Input Fuse		T2.5A, slow blow type
Short Circuit Protection (SCP)	Hiccup	auto-recovery after fault condition
Over Voltage Protection (OVP)	12Vout 24Vout	18VDC max., shut-down latch-off o/p voltage, re-power on to recover 35VDC max., shut-down latch-off o/p voltage, re-power on to recover
Over Current Protection (OCP)		150% typ., auto-recovery after fault condition
Over Temperature Protection (OTP)	detect on inside ambient	105°C±5%, shut-down latch-off o/p voltage, re-power on to recover
Isolation Voltage	I/P to O/P I/P to FG O/P to FG	3.75kVAC / 1 minute 1.88kVAC / 1 minute 0.5kVAC / 1 minute
Isolation Resistance	500VDC, 70% RH, I/P to O/P; I/P to FG; O/P to FG	100MΩ min.
Power OK LED	Relay Contacts LED/Relay	1A, 30VDC / 120VAC ON if Vout = 11-16V (12V) / 22-30V (24V)

REDIN60 Series

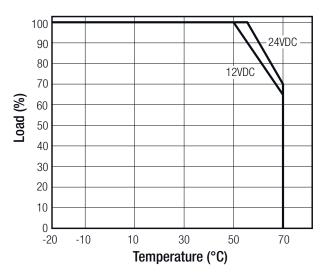
Specifications (measured at TA= 25°C, 230VAC, full load and after warm up)

ENVIRONMENTAL		
Parameter	Condition	Value
Operating Temperature Range	with derating	-20°C to +70°C (see graph)
Storage Temperature Range		-30°C to +85°C
Operating Humidity	non-condensing	20% - 90%RH
Storage Humidity		10% - 90% RH
Vibration		10-500Hz 2G, 60min.
Shock	3 times each axis	10G / 11ms, along X, Y and Z axis
Altitude	see derating graph	5000m
MTBF (+25°C)	MIL-HDBK-217F, 115VAC, 60Hz, 75% load	200 x 10 ³ hours
Design Lifetime (+40°C)		87.6 x 10 ³ hours

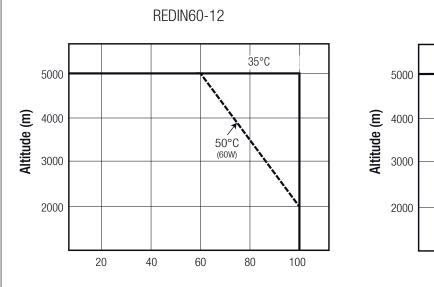
Derating Graph



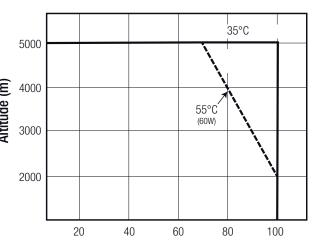
Vin > 100VAC



Typical Characteristics



REDIN60-24



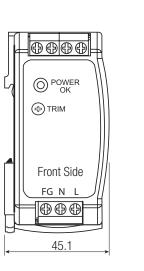
REDIN60 Series

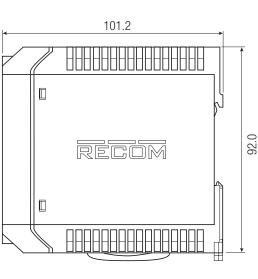
Specifications (measured at TA= 25°C, 230VAC, full load and after warm up)

SAFETY AND CERTIFICATIONS		
Certificate Type	Report / File Number	Standard
UL General Safety		UL-60950-1, 2nd Edition
	F224736	UL-508
		UL-1310
CSA		C22.2 No. 60950-1-07, 2nd Edition
IEC/EN General Safety	E224736	IEC/EN-60950-1, 2nd Edition
Chinese Safety Standard	E224736	GB 4943.1-2011
Certificate Type (Environmental)	Report / Condition	Standard / Criterion
EMI Standard		EN-55022, Class B
	Report: HA150146	EN-55024, Class B
		FCC15, Class B
ESD	R±8kV Contact & Air Discharge	EN-61000-4-2, Criteria A
Radiated Immunity	10V/m, 80-3000MHz, 80% AM at 1kHz	EN-61000-4-3, Criteria A
Fast Transient	Level 2	EN-61000-4-4, Criteria A
Surge	±2kV / L-N, ±4kV / L, N-FG	EN-61000-4-5, Criteria A
Conducted Immunity	10Vrms, 0.15-80MHz, 80% AM at 1kHz	EN-61000-4-6, Criteria A
Power frequency magnetic field immunity test		EN-61000-4-8, Criteria A
Noise Immunity	40% reduction, 200ms	EN-61000-4-11, Criteria A
	70% reduction, 500ms	EN-61000-4-11, Criteria B
	90% reduction, 5s	EN-61000-4-11, Criteria B
Harmonic Immunity	not applicable input below 75W	EN-61000-3-2
Voltage Flicker		EN-61000-3-3

Parameter	Туре	Value
Case Material		UL94V-0 plastic
Dimensions (WxHxD)		45.1 x 92.0 x 101.2mm
Weight		332g
Packaging Dimensions (LxWxH)	Cardboard Box	310 x 252 x 285mm
Packaging Quantity	Carton	30pcs

Mechanical Dimensions



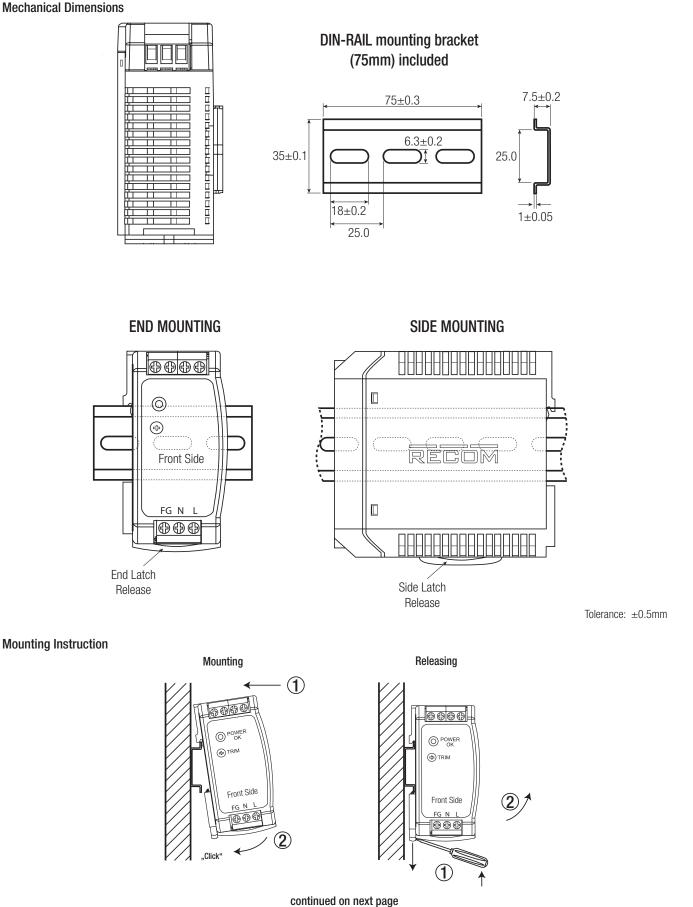


continued on next page

REDIN60 Series

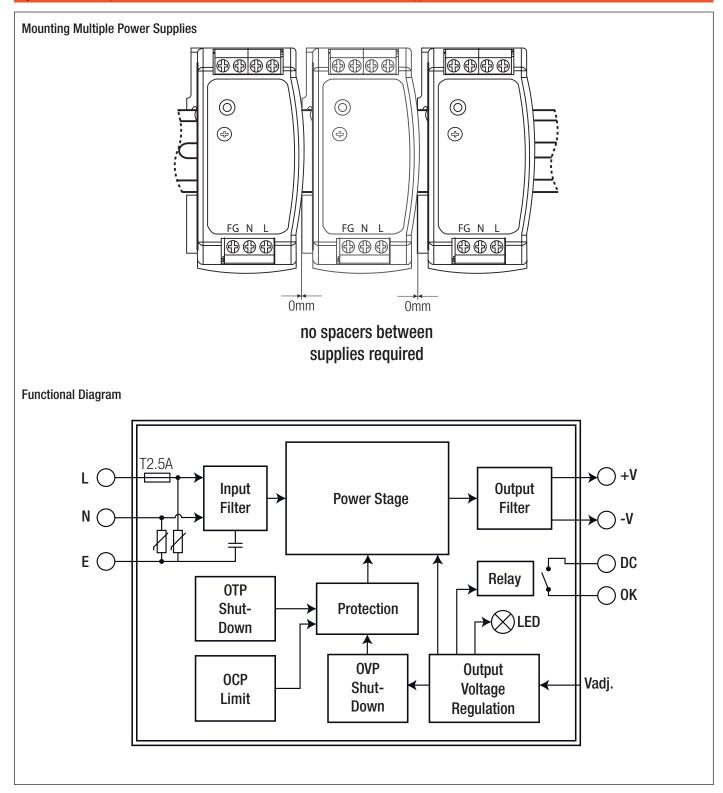
Specifications (measured at TA= 25°C, 230VAC, full load and after warm up)





REDIN60 Series

Specifications (measured at TA= 25°C, 230VAC, full load and after warm up)



The product information and specifications are subject to change without prior notice. RECOM products are not authorized for use in safety-critical applications (such as life support) without RECOM's explicit written consent. A safety-critical application is defined as an application where a failure of a RECOM product may reasonably be expected to endanger or cause loss of life, inflict bodily harm or damage property. The buyer shall indemnify and hold harmless RECOM, its affiliated companies and its representatives against any damage claims in connection with the unauthorized use of RECOM products in such safety-critical applications.