XUSL4E30H151L





Main

Range of product	Preventa Safety detection		
Product or component type	Safety light curtain type 4		
Device short name	XUSL4E		
Output type	2 safety outputs OSSD solid-state PNP (integrated arc suppression)		
Product specific application	For hand protection		
Minimum object diameter for detection	1.18 in (30 mm)		
[Sn] nominal sensing distance	320 m by cabling 010 m by cabling		
Height protected	59.45 in (1510 mm)		
Number of beams	76		
Type of start	Automatic Manual		
Control type	Selected by wiring		

Complementary

Detection system	Transmitter-receiver system		
Response time	11 ms		
Kit composition	Adjustable mounting bracket(s) 1 receiver(s) 1 transmitter(s) 1 user guide with certificate of conformity on CD-ROM		
[EAA] effective aperture angle	+/- 2.5 ° at 3 m		
Emission	IR LED (λ = 950 nm)		
[Us] rated supply voltage	24 V DC (+/- 20 %)		
Supply	Power supply must meet requirements of IEC 61496-1 Power supply must meet requirements of IEC 60204-1		
[le] rated operational current	2 A		
Current consumption	42 mA no-load (transmitter) 83 mA no-load (receiver) 42 mA (transmitter) 900 mA with maximum load (receiver)		
Output current limits	0.4 Afor safety outputs OSSD		
Output voltage	24 V		
Output circuit type	DC		
Voltage drop	<= 0.5 V		
Local signalling	1 multi-colour LED (transmitter) 2 dual colour LEDs (receiver)		
Electrical connection	1 male connector M12 5 pins (transmitter) 1 male connector M12 8 pins (receiver)		
Function available	Test Muting through external safety module XPSLCMUT1160 LED display of operating modes and faults		
Marking	CE		
Material	Casing : aluminium Front panel: polycarbonate End caps: polypropylene		
Housing colour	RAL 3000: red		
Fixing mode	By fixing brackets		
Product weight	6.17 lb(US) (2.8 kg)		

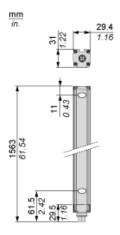
Environment

directives	89/336/EEC - electromagnetic compatibility 2002/96/EC - WEEE directive 2002/95/EC - RoHS directive 98/37/EEC - machinery 89/655/EEC - work equipment		
product certifications	CE CULus TÜV		
safety level	SIL 3 conforming to IEC 61508 Type 4 conforming to IEC 61496-1 SILCL 3 conforming to IEC 62061 Category 4 conforming to EN/ISO 13849-1 PL = e conforming to EN/ISO 13849-1		
environmental characteristic	Resistance to light disturbance conforming to EN/IEC 61496-2		
service life	20 yr		
safety reliability data	PFHd = 1.78E-8 1/h conforming to IEC 61508		
ambient air temperature for operation	-4131 °F (-2055 °C) 14131 °F		
ambient air temperature for storage	-31158 °F (-3570 °C) -13158 °F		
relative humidity	095 % without condensation		
IP degree of protection	IP65 IP67		
shock resistance	10 gn 16 ms conforming to IEC 61496-1		
vibration resistance	0.35 +/- 0.05 mm (f = 1055 Hz) conforming to IEC 61496-1		

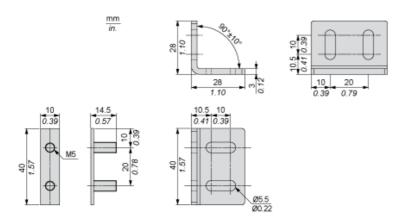
Offer Sustainability

Green Premium product	Green Premium product			
Compliant - since 1425 - Schneider Electric declaration of conformity	Compliant - since 1425 - Schneider Electric declaration of conformity			
Reference not containing SVHC above the threshold	Reference not containing SVHC above the threshold			
Available	Available			
Available	Available			
WARNING: This product can expose you to chemicals including:	WARNING: This product can expose you to chemicals including:			
Diisononyl phthalate (DINP), which is known to the State of California to cause cancer, and	Diisononyl phthalate (DINP), which is known to the State of California to cause cancer, and			
Di-isodecyl phthalate (DIDP), which is known to the Stat of California to cause birth defects or other reproductive harm.	eDi-isodecyl phthalate (DIDP), which is known to the State of California to cause birth defects or other reproductive harm.			
For more information go to www.p65warnings.ca.gov	For more information go to www.p65warnings.ca.gov			

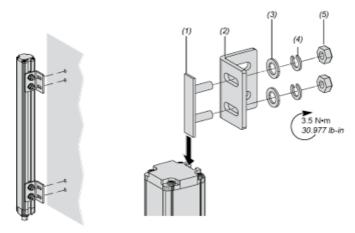
Dimensions



Brackets Dimensions



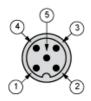
Mounting and Clearance



- (1) Insert
- (2) Bracket
- (3) Washer
- (4) Spring washer
- **(5)** Nut

Wiring Diagrams

Transmitter Connections



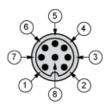
- (1) +24 Vdc
- (2) Configuration_0
- (3) 0 Vdc
- (4) Configuration_1
- (5) FE

Transmitter configurations and operating modes

	High range option	Low range option	Transmitter in Test state	Forbidden wiring
Pin 4 : Configuration_1	24 V	0 V	0 V	24 V
Pin 2 : Configuration_0	0 V	24 V	0 V	24 V



Receiver Connections

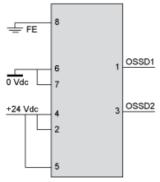


- (1) OSSD1
- (2) + 24 V
- (3) OSSD2
- (4) Configuration_A
- (5) K1_K2 Feeback/Restart
- (6) Configuration_B
- (7) 0 Vdc
- (8) FE

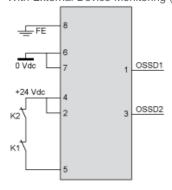
Receiver Configurations and Operating Modes

Automatic Start/Restart

Without External Device Monitoring (EDM) feedback loop

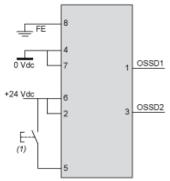


With External Device Monitoring (EDM) feedback loop



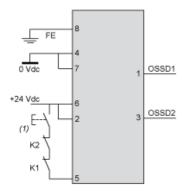
Manual Start/Restart

Without External Device Monitoring (EDM) feedback loop



(1) Restart

With External Device Monitoring (EDM) feedback loop



(1) Restart

Connecting to a Safety Interface



- 1: Click on Download & Documents
- 2: Click on Application solutions

To have all connection schematics concerning our safety module, select "download and document" and download the file "Safety light curtains association with safety interfaces"