

### **EMILY-O**

~45° x 10° oval beam. 14.96 mm high lens.

### **TECHNICAL SPECIFICATIONS:**

Dimensions Ø 26.0 mm Height 15 mm

Fastening tape, pin

ROHS compliant yes 10



#### **MATERIAL SPECIFICATIONS:**

Component Type Material Colour Finish

EMILY-O Single lens PMMA clear SPUTNIK-TAPE Tape PU tape black

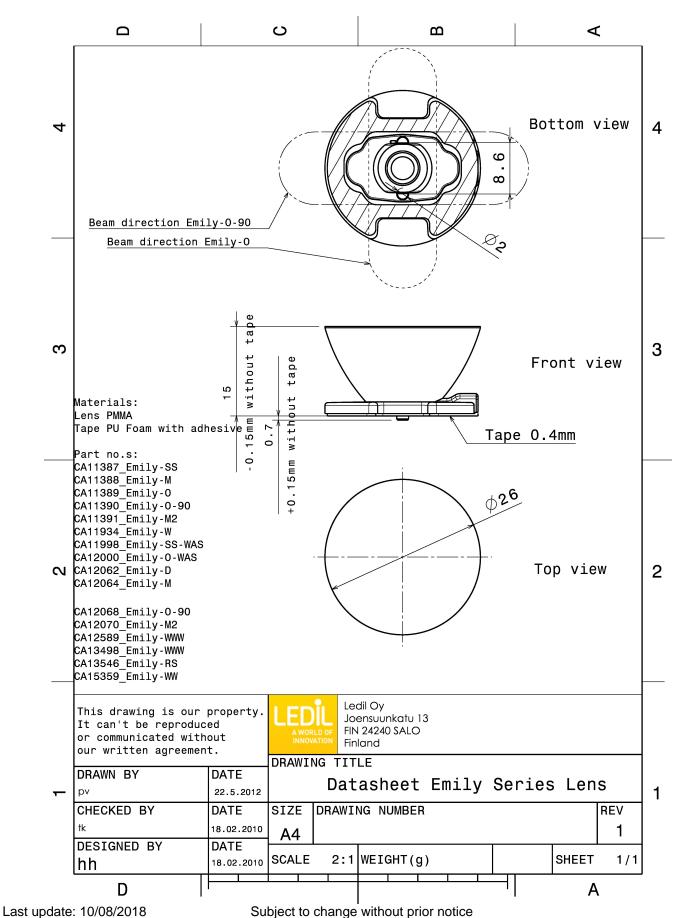
#### **ORDERING INFORMATION:**

Component Qty in box MOQ MPQ Box weight (kg)

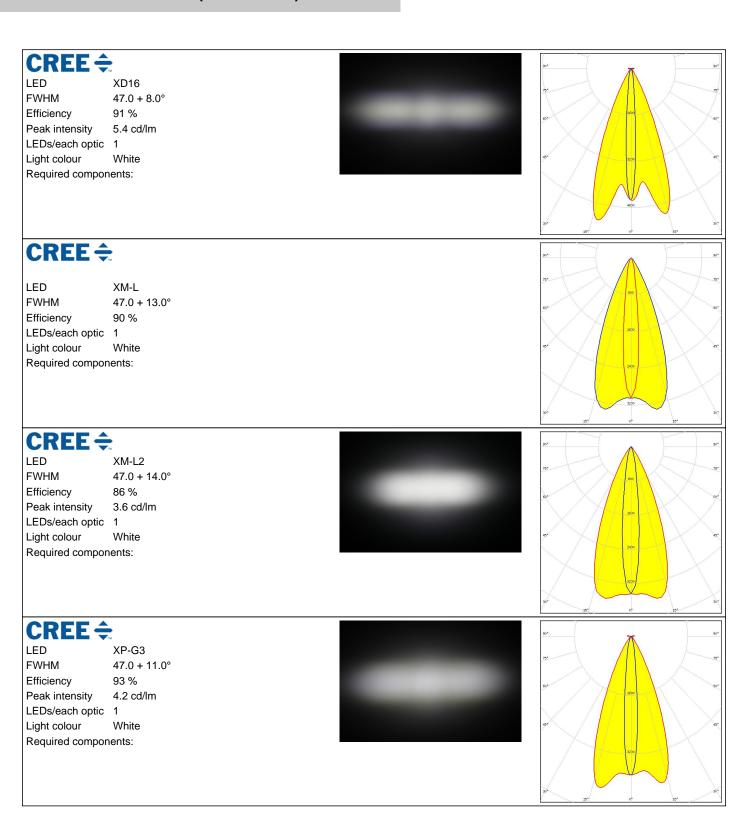
CA12066\_EMILY-O Single lens 1690 260 130 10.7

» Box size: 480 x 280 x 300 mm





### PHOTOMETRIC DATA (MEASURED):

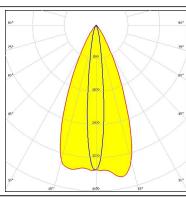


### PHOTOMETRIC DATA (MEASURED):

## CREE 💠

LED XP-L HD
FWHM 46.0 + 14.0°
Efficiency 86 %
Peak intensity 3.7 cd/lm
LEDs/each optic 1
Light colour White
Required components:

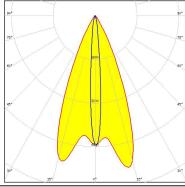




### CREE 🕏

LED XP-L HI
FWHM 48.0 + 9.0°
Efficiency 86 %
Peak intensity 5.7 cd/lm
LEDs/each optic 1
Light colour White
Required components:





### **UMILEDS**

LED LUXEON A FWHM 44.0 + 10.0°

Efficiency %
LEDs/each optic 1
Light colour White
Required components:



LED LUXEON Rebel ES FWHM 44.0 + 10.0°

Efficiency 90 %
LEDs/each optic 1
Light colour White
Required components:



### PHOTOMETRIC DATA (MEASURED):



### PHOTOMETRIC DATA (SIMULATED):

# CREE 💠

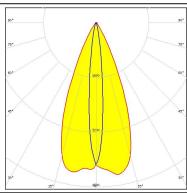
LED XM-L HVW **FWHM** 12.0 + 48.0°

Efficiency LEDs/each optic Light colour White Required components:

### CREE 🕏

LED XP-G2 HE **FWHM** 44.0 + 12.0° Efficiency 92 % Peak intensity 4.5 cd/lm

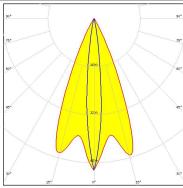
LEDs/each optic 1 Light colour White Required components:



# OSRAM Opto Semiconductors

LED **OSLON Black FWHM** 11.0 + 44.0°

Efficiency % Peak intensity 5.1 cd/lm LEDs/each optic Light colour White Required components:

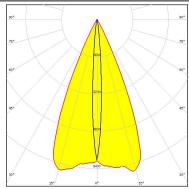


### OSRAM Opto Semiconductors

LED **OSLON Black Flat FWHM**  $47.0 + 9.0^{\circ}$ 

Efficiency 94 % Peak intensity 6.7 cd/lm LEDs/each optic White Light colour

Required components:





#### **GENERAL INFORMATION:**

NOTE: The typical beam angle will be changed by different color, chip size and chip position tolerance. The typical total beam angle is the full angle measured where the luminous intensity is half of the peak value.

#### **MATERIALS:**

As part of our continuous research and improvement processes, and to ensure the best possible quality and availability of our products, LEDiL reserves the right to change material grades without notice.

#### PRODUCT DATA USER AGREEMENT AND DISCLAIMER:

The measured data in the provided downloadable LEDiL Product Datasheets and Mechanical 2D-Drawings is rounded and provided as reference for planning. LEDiL Oy's optical specifications have been verified by conducting performance testing of the products in accordance with the company's quality system. The reported data are averaged results of multiple measurements with typical variation. LEDiL Oy reserves the right to without prior notification make changes and improvements to its products.

LEDiL Oy assumes neither warranty, nor guarantee nor any other liability of any kind for the contents and correctness of the provided data. The provided data has been generated with highest diligence but the provided data may in reality not represent the complete possible variation range of all intrinsic parameters. Therefore, in certain cases a deviation from the provided data could occur.

LEDiL Oy reserves the right to undertake technical changes of its products without further notification which could lead to changes in the provided data. LEDiL Oy assumes no liability of any kind for the possible deviation from any provided data or any other damage resulting from the usage of the provided data.

The user agrees to this disclaimer and user agreement with the download or usage of the provided files.

#### **LEDIL Oy**

Joensuunkatu 13 FI-24240 SALO Finland

#### LEDiL Inc.

228 West Page Street Suite D Sycamore IL 60178 USA

# Local sales and technical support

www.ledil.com/ where\_to\_buy

#### **Shipping locations**

Salo, Finland Hong Kong, China

#### **Distribution Partners**

www.ledil.com/ where\_to\_buy