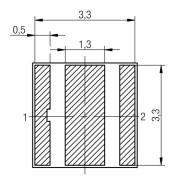
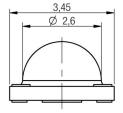
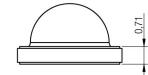
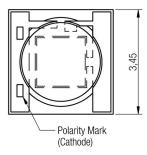
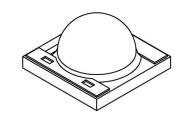
A Dimensions: [mm]











Scale - 8:1

1.0

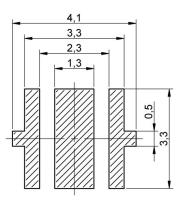
2014-01-30

DATE

Optical Properties:

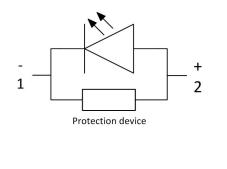
Properties	Value
Chip Technology	InGaN
Emitting Color	Warm White
Lens Type	Dome Lens Waterclear

B Recommended land pattern: [mm]



Scale - 8:1

C Schematic:





D Absolute Maximum Ratings (Ambient Temperature 25°C):

	Test condi-			
Properties	tions		Value	Unit
Power dissipation		P _{Diss}	2.52	W
	duty/10			
Peak Forward Current	@1kHz	I _{F Peak}	1000	mA
Continuous Forward Current		ΙF	700	mA
Reverse Voltage		V _{Rev}	5	V
ESD Threshold/ Human Body Modell		V _{ESD}	8000	V
Absolute thermal resistance junction to solder				
point		R e js	8	K/W
Junction temperature		Tj	150	°C

E General information:

- •Operating temperature: -40°C to +125°C
- •Storage temperature (on tape & reel): -40°C to +125°C; 60% RH max.

				Würth Elektronik eiSos Gmbl-	l & Co. KG
.3	2014-12-01	SSt	ZAn	EMC & Inductive Solutions Max-Eyth-Str. 1	
.2	2014-11-10	SSt	ZAn	74638 Waldenburg	
.1	2014-07-18	SSt	H0e	Germany Tel + 40 (0) 70 42 045 - 0	

PLD

CHECKED

Projection

Tel. +49 (0) 79 42 945 - 0 www.we-online.com eiSos@we-online.com

WL-SWTC SMD White Top View Ceramic LED

Order.- No.

158353030



SIZE A4

This electronic component has been designed and developed for usage in general electronic equipment only. This product is not authorized for use in equipment only. This product is reasonably expected to cause severe personal injury or death, unless the parties have executed an agreement specifically governing such use. Moreover Würth Elektronik eiSos GmbH & Co KG products are neither designed nor intended for use in areas such as military, aerospace, aviation, nuclear control, strip control), transportation (automotive control, train control, strip control), transportation (automotive control, train control, strip control), transportation (automotive control, train control, trai the design-in stage. In addition, sufficient reliability evaluation checks for safety must be performed on every electronic component which is used in electrical circuits that require high safety and reliability functions or performance.

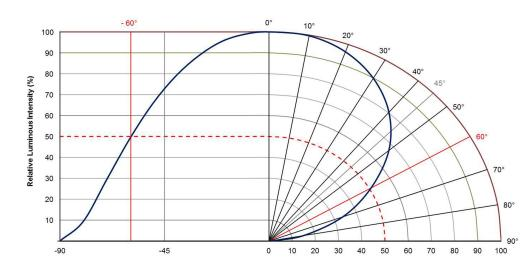
SSt



D Electrical & Optical Properties:

Properties	Test conditions			Value		Unit
			min.	typ.	max.	
Chromaticity coordinate X according to CIE 1931	350 mA	cX		0.4343		
Chromaticity coordinate Y according to CIE 1931	350 mA	Су		0.4030		
Luminous Flux	350 mA	Φ _V	80	95		lm
Forward Voltage	350 mA	٧ _F		3.2	3.6	V
Correlated Color Temperature	350 mA	CCT		3000		K
Color Rendering Index	350 mA	CRI		80		
Viewing Angle	350 mA	2 θ 50%		120		0

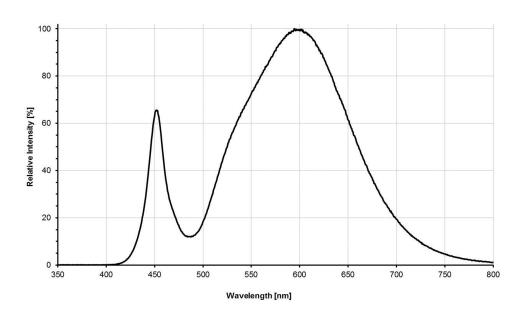
F1 Viewing Angle:



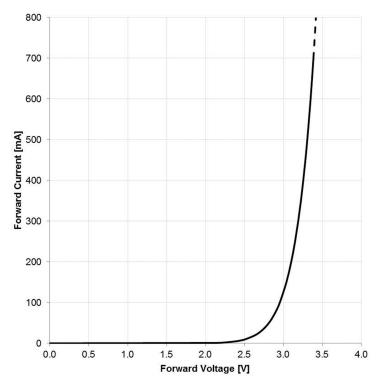
				Projection ————————————————————————————————————		DESCRIPTION WL-SWTC SMD	White Top View Cerai	mic
1.3	2014-12-01	SSt	ZAn	Würth Elektronik eiSos Gmbł EMC & Inductive Solutions	H & Co. KG	LED		
1.2	2014-11-10	SSt	ZAn	Max-Eyth-Str. 1 74638 Waldenburg		Order No.	COMPLIANT	SIZE
1.1	2014-07-18	SSt	H0e	Germany Tel. +49 (0) 79 42 945 - 0		45005000	ROHS&REACH HALOGENFREE	SIZE
1.0	2014-01-30	SSt	PLD	www.we-online.com eiSos@we-online.com		158353030	* "MEGGENT TIEE	A4
REV	DATE	BY	CHECKED	CIOCOSSWC CHIIIIC.COM		Size: 3535		



F2 Spectral:



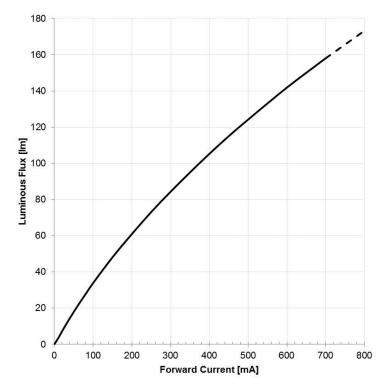
F3 Forward Current vs. Forward Voltage:



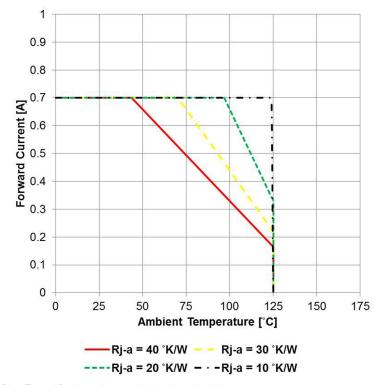
				Projection ————————————————————————————————————		DESCRIPTION WL-SWTC SMD	White Top View Cerar	mic		
1.3	2014-12-01	SSt	ZAn	Würth Elektronik eiSos GmbH & Co. KG EMC & Inductive Solutions		LED				
1.2	2014-11-10	SSt	ZAn	- Max-Eyth-Str. 1 74638 Waldenburg		Order No.	COMPLIANT	SIZE		
1.1	2014-07-18	SSt	H0e	Germany Tel. +49 (0) 79 42 945 - 0		450050000	ROHS&REACH HALOGENFREE	SIZE		
1.0	2014-01-30	SSt	PLD	www.we-online.com eiSos@we-online.com		158353030	2 / Wille GENT FILE	A4		
REV	DATE	BY	CHECKED	OCCUPATION OF THE PROPERTY OF		Size: 3535				



F4 Luminous Intensity vs. Forward Current:



F5 Derating Curve:

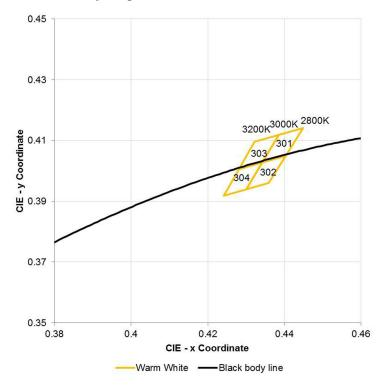


Rja = Thermal Resistance between the junction and ambient

				Projection -		DESCRIPTION WL-SWTC SMD	White Top View Cerai	mic		
1.3	2014-12-01	SSt	ZAn	Würth Elektronik eiSos GmbH & Co. KG EMC & Inductive Solutions		LED				
1.2	2014-11-10	SSt	ZAn	Max-Eyth-Str. 1 74638 Waldenburg		Order No.	COMPLIANT	SIZE		
1.1	2014-07-18	SSt	H0e	Germany Tel. +49 (0) 79 42 945 - 0		450050000	ROHS&REACH HALOGENFREE	OIZE.		
1.0	2014-01-30	SSt	PLD	www.we-online.com eiSos@we-online.com		158353030	2 ///LEGGEN/ //LE	A4		
REV	DATE	BY	CHECKED	0.0000000000000000000000000000000000000		Size: 3535				



F6 Chromaticity diagram:



F6 Chromaticity Performance - Bin groups from

2850K to 3000K	Сх	Су	2700K to 2850K	Сх	Су	
301	0.4342	0.4028	303	0.4281	0.4006	
	0.4385	0.4119		0.4322	0.4096	
	0.4449	0.4141		0.4385	0.4119	
	0.4403	0.4049		0.4342	0.4028	
	0.4342	0.4028		0.4281	0.4006	
302	0.4300	0.3939	304	0.4242	0.3919	
	0.4342	0.4028		0.4281	0.4006	
	0.4403	0.4049		0.4342	0.4028	
	0.4359	0.3960		0.4300	0.3939	
	0.4300	0.3939		0.4242	0.3919	

				Projection	
				Würth Elektronik eiSos Gmbl	H & Co. KG
1.3	2014-12-01	SSt	ZAn	EMC & Inductive Solutions Max-Eyth-Str. 1	
1.2	2014-11-10	SSt	ZAn	74638 Waldenburg	
1.1	2014-07-18	SSt	H0e	Germany Tel. +49 (0) 79 42 945 - 0	
1.0	2014-01-30	SSt	PLD	www.we-online.com eiSos@we-online.com	
REV	DATE	BY	CHECKED	0.00000110	

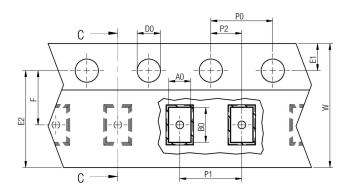
158353030

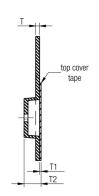
DESCRIPTION



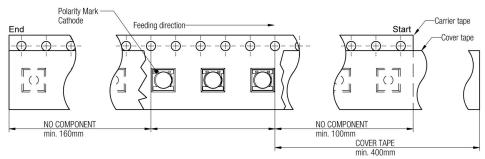
SIZE A4

G Packaging Specification - Tape and Reel [mm]:

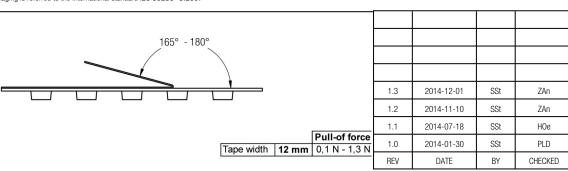




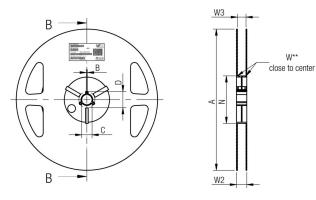
		Α0	В0	w	P1	Ţ	T1	Т2	D0	E1	E2	F	P0	P2	Tape	Packaging Unit
	tolerance	typ.	typ.	+0,3 -0,1	± 0,1	± 0,1	max.	typ.	+0,1 -0,0	± 0,1	min.	± 0,05	± 0,1	± 0,05		
size	Ceramic 3535	3,80	3,80	12,00	8,00	0,25	0,10	2,20	1,50	1,75	10,25	5,50	4,00	2,00	Polystyrene	1000



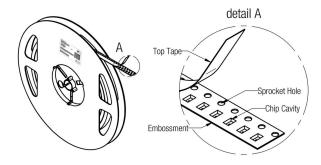
Packaging is referred to the international standard IEC 60286 -3:2007







		Α	В	С	D	N	W1	W2	W3	W3
tolerance		± 2,0	min.	± 0,8	min.	min.	+ 1,5	max.	min.	max.
Tape width	12 mm	178,00	1,50	13,00	20,20	50,00	12,40	18,40	11,90	15,40





Würth Elektronik eiSos GmbH & Co. KG EMC & Inductive Solutions Max-Eyth-Str. 1 74638 Waldenburg Germany Tel. +49 (0) 79 42 945 - 0 www.we-online.com

eiSos@we-online.com

Projection

DESCRIPTION

WL-SWTC SMD White Top View Ceramic LED

Order.- No.

Size: 3535

158353030

ROHS&REACH HALOGENFREE

SIZE A4

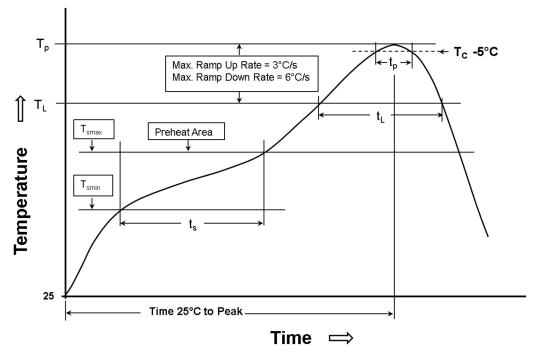
This electronic component has been designed and developed for usage in general electronic equipment where a higher safety standard and reliability standard and reliability standard and reliability standard and reliability standard is especially required or where a failure of the product is reasonably expected to cause severe personal injury or death, unless the parties have executed an agreement specifically governing such use.

Moreover Würth Elektronik eiSos GmbH & Co KG products are neither designed nor intended for use in a reas such as military, aerospace, aviation, nuclear control, submarine, transportation (automotive cert.), ship control), transportation signal, disaster prevention, medical, public information network etc.. Würth Elektronik eiSos GmbH & Co KG must be informed about the intent of such usage before the design-in stage. In addition, sufficient reliability evaluation checks for safety must be performed on every electronic component which is used in electrical circuits that require high safety and reliability functions or performance.

H Soldering Specifications:



H1: Classification Reflow Profile for SMT components:



H2: Classification Reflow Profile:

Profile Feature	Pb-Free Assembly	
Preheat - Temperature Min (T _{smin}) - Temperature Max (T _{smax}) - Time (t _s) from (T _{smin} to T _{smax})	150°C 200°C 120 seconds max.	
Ramp-up rate (T _L to T _P)	3°C/ second max.	
Liquidous temperature (T_L) Time (t_L) maintained above T_L	217°C 60 seconds max.	
Peak package body temperature (Tp)	250°C max.	
Time within 5°C of actual peak temperature (t _p)	10 seconds max.	
Ramp-down rate (T _P to T _L)	6°C/ second max.	
Time 25°C to peak temperature	220 seconds max.	
Applied cycles	2 cycles max.	

				Projection ————————————————————————————————————		DESCRIPTION			
						 WL-SWTC SMD	White Top View Cerar	nic	
				Würth Elektronik eiSos Gmbl-	H & Co. KG	LED			
1.3	2014-12-01	SSt	ZAn	EMC & Inductive Solutions Max-Eyth-Str. 1					
1.2	2014-11-10	SSt	ZAn	74638 Waldenburg		Order No.	COMPLIANT	SI7F	
1.1	2014-07-18	SSt	H0e	Germany Tel. +49 (0) 79 42 945 - 0		158353030 RoHS&REACH HALOGENFREE	OILL		
1.0	2014-01-30	SSt	PLD	www.we-online.com eiSos@we-online.com			* MALOGENT MEE	A4	
REV	DATE	BY	CHECKED	eloos@we-offiline.com		Size: 3535			

I Cautions and Warnings:

The following conditions apply to all goods within the product series of WL-SWTC of Würth Elektronik eiSos GmbH & Co. KG:

General:

All recommendations according to the general technical specifications of the data sheet have to be complied with.

The usage and operation of the product within ambient conditions, which probably alloy or harm the component surface, has to be avoided.

If the product is potted in customer applications, the potting material might shrink during and after hardening. The product is exposed to the pressure of the potting material with the effect that the LED body, pins or termination is possibly damaged by this pressure and so the electrical as well as the mechanical characteristics are endangered to be affected. After the potting material is cured, the LED body, pins or termination of the product have to be checked if any reduced electrical or mechanical functions or destructions have occurred.

The responsibility for the applicability of customer specific products and use in a particular customer design is always within the authority of the customer. All technical specifications for standard products do also apply to customer specific products.

Washing varnish agent that is used during the production to clean the customer application might damage or change the characteristics of the LED body, pins or termination. The washing varnish agent could have a negative effect on the long term function of the product.

Direct mechanical impact to the product shall be prevented as the material of the LED body, pins or termination could flake or in the worst case it could break.

The standard deliveries include values in the range and limitation as defined in the Electrical & Optical Properties specified in the datasheet. On each reel, only one bin is sorted and taped. The bin is defined on intensity, chromaticity coordinate or wavelength and forward voltage. In order to ensure highest availability, the reel binning of standard deliveries can vary. A single bin cannot be ordered. Please contact us in advance, if you need a particular bin sorting before placing your order to clarify the lead time, MOQ and pricing.



Product specific:

Follow all instructions mentioned in the data sheet, especially:

- •The soldering profile has to be complied with according to the technical reflow/ or wave soldering specification, otherwise this will void the
- •All products shall be used before the end of the period of 12 months based on the product date code, if not a 100% solderability can't be ensured.
- Violation of the technical product specifications such as exceeding the absolute maximum ratings will void the warranty.
- •It is also recommended to return the LEDs to the original moisture proof bag and reseal the moisture proof bag again.
- Certain LED surfaces consist of soft material. Pressure on the top surface has to be handeled carefully to prevent negative influence to the function and reliability of the LEDs.
- •ESD prevention methods need to be applicated for manual handling and processing by machinery.
- Resistors for protection are obligatory.
- •Luminaires in operation could harm human vision or skin on a photo-biological level, therefore direct light impact has to be avoided. All products are additionally certified as risk groups 0 to 2 according to DIN EN 62471:2008



SIZE

J Important Notes:

The following conditions apply to all goods within the product range of Würth Elektronik eiSos GmbH & Co. KG:

1. General Customer Responsibility

Some goods within the product range of Würth Elektronik eiSos GmbH & Co. KG contain statements regarding general suitability for certain application areas. These statements about suitability are based on our knowledge and experience of typical requirements concerning the areas, serve as general guidance and cannot be estimated as binding statements about the suitability for a customer application. The responsibility for the applicability and use in a particular customer design is always solely within the authority of the customer. Due to this fact it is up to the customer to evaluate, where appropriate to investigate and decide whether the device with the specific product characteristics described in the product specification is valid and suitable for the respective customer application or not.

2. Customer Responsibility related to Specific. in particular Safety-Relevant Applications

It has to be clearly pointed out that the possibility of a malfunction of electronic components or failure before the end of the usual lifetime cannot be completely eliminated in the current state of the art, even if the products are operated within the range of the specifications.

In certain customer applications requiring a very high level of safety and especially in customer applications in which the malfunction or failure of an electronic component could endanger human life or health it must be ensured by most advanced technological aid of suitable design of the customer application that no injury or damage is caused to third parties in the event of malfunction or failure of an electronic component.

Therefore, customer is cautioned to verify that data sheets are current before placing orders. The current data sheets can be downloaded at www.we-online.com.

3. Best Care and Attention

Any product-specific notes, cautions and warnings must be strictly observed. Any disregard will result in the loss of warranty.

4. Customer Support for Product Specifications

Some products within the product range may contain substances which are subject to restrictions in certain jurisdictions in order to serve specific technical requirements. Necessary information is available on request. In this case the field sales engineer or the internal sales person in charge should be contacted who will be happy to support in this matter.

5. Product R&D

Due to constant product improvement product specifications may change from time to time. As a standard reporting procedure of the Product Change Notification (PCN) according to the JEDEC-Standard inform about minor and major changes. In case of further gueries regarding the PCN, the field sales engineer or the internal sales person in charge should be contacted. The basic responsibility of the customer as per Section 1 and 2 remains unaffected.



6. Product Life Cycle

Due to technical progress and economical evaluation we also reserve the right to discontinue production and delivery of products. As a standard reporting procedure of the Product Termination Notification (PTN) according to the JEDEC-Standard we will inform at an early stage about inevitable product discontinuance. According to this we cannot guarantee that all products within our product range will always be available. Therefore it needs to be verified with the field sales engineer or the internal sales person in charge about the current product availability expectancy before or when the product for application design-in disposal is considered.

The approach named above does not apply in the case of individual agreements deviating from the foregoing for customer-specific products.

7. Property Rights

All the rights for contractual products produced by Würth Elektronik eiSos GmbH & Co. KG on the basis of ideas, development contracts as well as models or templates that are subject to copyright, patent or commercial protection supplied to the customer will remain with Würth Elektronik eiSos GmbH & Co. KG.

Würth Elektronik eiSos GmbH & Co. KG does not warrant or represent that any license, either expressed or implied, is granted under any patent right, copyright, mask work right, or other intellectual property right relating to any combination, application, or process in which Würth Elektronik eiSos GmbH & Co. KG components or services are used.

8. General Terms and Conditions

Unless otherwise agreed in individual contracts, all orders are subject to the current version of the "General Terms and Conditions of Würth Elektronik eiSos Group", last version available at www.we-online.com.

				Projection ————————————————————————————————————		DESCRIPTION WL-SWTC SMD	White Top View Ceran	nic
1.3	2014-12-01	SSt	ZAn	Würth Elektronik eiSos Gmbł EMC & Inductive Solutions	H & Co. KG	LED		
1.2	2014-11-10	SSt	ZAn	Max-Eyth-Str. 1 74638 Waldenburg		Order No.	COMPLIANT	SIZE
1.1	2014-07-18	SSt	H0e	Germany Tel. +49 (0) 79 42 945 - 0		158353030	ROHS&REACH HALOGENFREE	JIZL
1.0	2014-01-30	SSt	PLD	www.we-online.com eiSos@we-online.com			TIMEGGENTIEL	A4
REV	DATE	BY	CHECKED	CIOCOSSIVE CITIIIIC.COTT		Size: 3535		