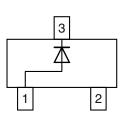


www.vishay.com

Vishay Semiconductors

Small Signal Fast Switching Diode





MECHANICAL DATA

Case: SOT-23

Weight: approx. 8.1 mg

Packaging codes/options:

18/10K per 13" reel (8 mm tape), 10K/box 08/3K per 7" reel (8 mm tape), 15K/box

FEATURES

- Silicon epitaxial planar diode
- · Ultra fast switching speed
- · Surface mount package ideally suited for automatic insertion
- High conductance
- AEC-Q101 qualified available
- Base P/N-G3 green, commercial grade
- **GREEN** • Material categorization: For definitions of <u>(5-2008)</u> compliance please see www.vishay.com/doc?99912

PARTS TABLE					
PART	ORDERING CODE	INTERNAL CONSTRUCTION	TYPE MARKING	REMARKS	
BAS16-G	BAS16-G3-08 or BAS16-G3-18	Single diode	AK	Tape and reel	

ABSOLUTE MAXIMUM RATINGS (T _{amb} = 25 °C, unless otherwise specified)						
PARAMETER	TEST CONDITION	SYMBOL	VALUE	UNIT		
Non repetitive peak reverse voltage		V _{RM}	100	V		
Repetitive peak reverse voltage = working peak reverse voltage = DC blocking voltage		$V_{RRM} = V_{RWM} = V_{R}$	75	V		
Deals formulation and an interest	t _p = 1 s	I _{FSM}	1	А		
Peak forward surge current	t _p = 1 μs	I _{FSM}	2	А		
Average forward current	$\begin{array}{l} \mbox{Half wave rectification with resistive load and} \\ f \geq 50 \mbox{ MHz, on ceramic substrate} \\ 8 \mbox{ mm x 10 \mbox{ mm x 0.7 \mbox{ mm}} \end{array}$	I _{F(AV)}	150	mA		
Forward current	On ceramic substrate 8 mm x 10 mm x 0.7 mm	١ _F	300	mA		
Power dissipation	On ceramic substrate 8 mm x 10 mm x 0.7 mm	P _{tot}	350	mW		

THERMAL CHARACTERISTICS (T _{amb} = 25 °C, unless otherwise specified)						
PARAMETER	TEST CONDITION	SYMBOL	VALUE	UNIT		
Junction ambient	On ceramic substrate 8 mm x 10 mm x 0.7 mm	R _{thJA}	357	K/W		
Junction and storage temperature range		$T_j = T_{stg}$	-55 to +150	°C		
Operating temperature range		T _{op}	-55 to +150	°C		

Rev. 1.1, 22-Nov-13



RoHS

COMPLIANT

HALOGEN FREE

www.vishay.com

SHAY

Vishay Semiconductors

ELECTRICAL CHARACTERISTICS (T _{amb} = 25 °C, unless otherwise specified)						
PARAMETER	TEST CONDITION	SYMBOL	MIN.	TYP.	MAX.	UNIT
	I _F = 1 mA	V _F			0.715	V
Forward voltage	I _F = 10 mA	VF			855	mV
Torward voltage	I _F = 50 mA	V _F			1	V
	I _F = 150 mA	V _F			1.25	V
	V _R = 75 V	I _R			1	μA
Reverse current	$V_{R} = 75 \text{ V}, \text{ T}_{j} = 150 ^{\circ}\text{C}$	I _R			50	μA
	V _R = 25 V, T _j = 150 °C	I _R			30	μA
Diode capacitance	$V_{R} = 0, f = 1 MHz$	CD			4	pF
Reverse recovery time	$\label{eq:IF} \begin{array}{l} I_F = 10 \; mA \; to \; i_R = 1 \; mA, \\ V_R = 6 \; V, \; R_L = 100 \; \Omega \end{array}$	t _{rr}			6	ns

TYPICAL CHARACTERISTICS (T_{amb} = 25 °C, unless otherwise specified)

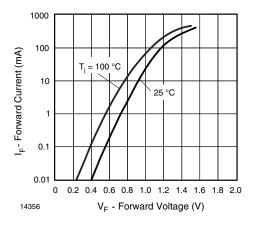


Fig. 1 - Forward Current vs. Forward Voltage

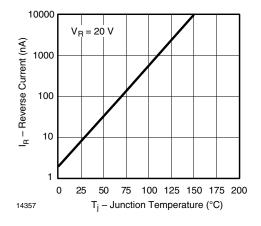
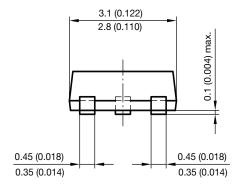


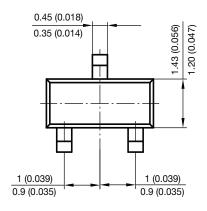
Fig. 2 - Reverse Current vs. Junction Temperature

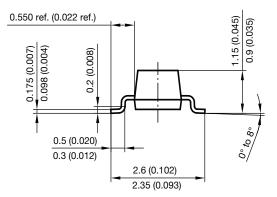


Vishay Semiconductors

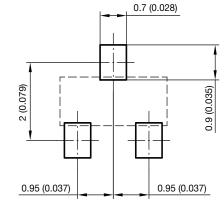
PACKAGE DIMENSIONS in millimeters (inches): SOT-23







Foot print recommendation:



Document no.: 6.541-5014.01-4 Rev. 8 - Date: 23.Sept.2009 17418



Vishay

Disclaimer

ALL PRODUCT, PRODUCT SPECIFICATIONS AND DATA ARE SUBJECT TO CHANGE WITHOUT NOTICE TO IMPROVE RELIABILITY, FUNCTION OR DESIGN OR OTHERWISE.

Vishay Intertechnology, Inc., its affiliates, agents, and employees, and all persons acting on its or their behalf (collectively, "Vishay"), disclaim any and all liability for any errors, inaccuracies or incompleteness contained in any datasheet or in any other disclosure relating to any product.

Vishay makes no warranty, representation or guarantee regarding the suitability of the products for any particular purpose or the continuing production of any product. To the maximum extent permitted by applicable law, Vishay disclaims (i) any and all liability arising out of the application or use of any product, (ii) any and all liability, including without limitation special, consequential or incidental damages, and (iii) any and all implied warranties, including warranties of fitness for particular purpose, non-infringement and merchantability.

Statements regarding the suitability of products for certain types of applications are based on Vishay's knowledge of typical requirements that are often placed on Vishay products in generic applications. Such statements are not binding statements about the suitability of products for a particular application. It is the customer's responsibility to validate that a particular product with the properties described in the product specification is suitable for use in a particular application. Parameters provided in datasheets and/or specifications may vary in different applications and performance may vary over time. All operating parameters, including typical parameters, must be validated for each customer application by the customer's technical experts. Product specifications do not expand or otherwise modify Vishay's terms and conditions of purchase, including but not limited to the warranty expressed therein.

Except as expressly indicated in writing, Vishay products are not designed for use in medical, life-saving, or life-sustaining applications or for any other application in which the failure of the Vishay product could result in personal injury or death. Customers using or selling Vishay products not expressly indicated for use in such applications do so at their own risk. Please contact authorized Vishay personnel to obtain written terms and conditions regarding products designed for such applications.

No license, express or implied, by estoppel or otherwise, to any intellectual property rights is granted by this document or by any conduct of Vishay. Product names and markings noted herein may be trademarks of their respective owners.

Material Category Policy

Vishay Intertechnology, Inc. hereby certifies that all its products that are identified as RoHS-Compliant fulfill the definitions and restrictions defined under Directive 2011/65/EU of The European Parliament and of the Council of June 8, 2011 on the restriction of the use of certain hazardous substances in electrical and electronic equipment (EEE) - recast, unless otherwise specified as non-compliant.

Please note that some Vishay documentation may still make reference to RoHS Directive 2002/95/EC. We confirm that all the products identified as being compliant to Directive 2002/95/EC conform to Directive 2011/65/EU.

Vishay Intertechnology, Inc. hereby certifies that all its products that are identified as Halogen-Free follow Halogen-Free requirements as per JEDEC JS709A standards. Please note that some Vishay documentation may still make reference to the IEC 61249-2-21 definition. We confirm that all the products identified as being compliant to IEC 61249-2-21 conform to JEDEC JS709A standards.