



lectronics Type S Series

Type S Series



Tyco introduces a range of surface mount power resistors to meet today's circuit design needs. One design concept allows an engineer to choose from three styles (Lo Ohm, Power, or Ultra Precision) while staying within the new standard circuit board land pattern guidelines now accepted by the wirewound resistor industry. Each size offers low profile case design with flexible tinned copper terminations for reliable solder joints. All styles utilise a fully welded construction technique, unlike other designs that rely solely on tinned termination connections. These features allow the S Series to withstand the higher temperatures associated with reflow, vapour phase, or infrared (IR) manufacturing processes without degradation.

Key Features

- Low Profile Design
- Available on Tape (3 Reel Sizes)
- Very Wide Value Range
- Ideal for Current Sensing
- Up to 3.0 Watts Power
- High TCR Versions (to 6000ppm)
- Stable to 5ppm/°C

Characteristics - Electrical

	"SL" Lo Ohm	"SP" Power	"SU" Precision	
Values S1/2:	R01 - R05	R06 - 1K4		
Values S1:	R005 - R075	R10 - 5K0	1R0 - 300K	
Values S2:	R005 - R099 R10 - 10K		1R0 - 1 Meg	
Values S3:	R005 - R099	R10 - 45K	1R0 - 2 Meg	
Grid:	E24	E96	E192	
Resistance Tolerances:	1%, 3%, 5%.	0.1% to 5%.	0.005% to 1%.	
Power Rating @ 25°C S1/2:	0.5 Watt 0.75 Watts			
Power Rating @ 25°C S1:	1 Watt	1.5 Watt	0.125 Watts	
Power Rating @ 25°C S2:	2 Watts 2.5 Watts		0.250 Watts	
Power Rating @ 25°C S3:	3 Watts 3.5 Watts		0.500 Watts	
Derating:	See Curve Below See Curve Be		See Curve Below	
Max. Operating Voltage S1/2:	√Power x Resistance	33 Volts		
Max Operating Voltage S1:	√Power x Resistance 58 Volts		100 Volts	
Max Operating Voltage S2:	√Power x Resistance	127 Volts	300 Volts	
Max Operating Voltage S3:	√Power x Resistance	212 Volts	400 Volts	
Inductance:	< 7 Nanohenries			

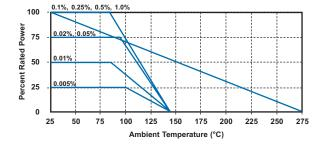
Characteristics - Electrical

		Typical ∆R
Solder Immersion:	260°C for 10 seconds.	0.1%
Load Life:	2000 hours at rated power at 25°C.	0.2%
Moisture Resistance:	240 hours with humidity ranging from 80% RH to 98% RH.	0.1%
Thermal Shock:	-55°C for 15 minutes no load.	0.1%
Dielectric Withstand:	1000 Volts.	
Short Term Overload:	5 times rated power for 5 seconds	0.1%
Solderability:	95% coverage within 1/16" of contact point.	
Flammability:	UL94V Rating.	

Temperature Coefficient of Resistance

Range	(L) Low Ohm	(P) Power	(U) Precision
R005 - R20	<100 PPM		
R10 - R99		±90ppm	
1R0 - 10R		±50ppm	±25ppm
11R - 100R		±30ppm	±10ppm
102R and over		±20ppm	±10ppm

Power Derating



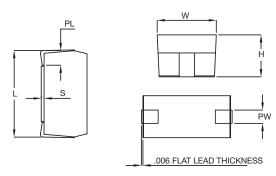
Note: U Style derates to 145°C. All others derate to 275°C





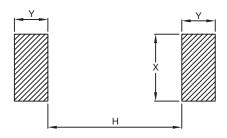
Type S Series

Dimensions



Size	Length (L)	Width (W)	Height (H)	Stand Off (S)	Pad Width (PW)	Pad Length (PL)
S 1/2	5.46	3.18	2.54	n/a	1.27	1.02
S 1	6.48	3.81	2.84	0.50	1.27	1.25
S2	12.14	5.84	5.33	0.50	2.54	2.54
S3	15.24	7.00	6.48	0.50	2.29	1.27

Land Pattern



Туре	Н	J	Х	Y
S 1/2	1.91	4.45	1.78	2.54
S1	3.43	5.97	2.03	2.54
S2	6.98	10.54	3.05	3.56
S3	10.42	14.78	2.80	3.56

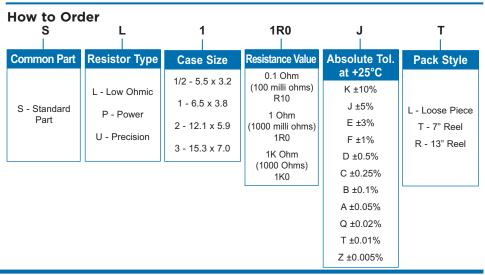
Cleaning Conditions

After soldering use cleaning solvents such as chlorosen, dyefreon, suitable aqueous or semi aqueous cleaner.

Storage

To prevent damage to the electrode, be sure to observe the following cautions for storage.

- Store in 40°C maximum ambient temperature, and 70% maximum R.H.
- For maximum possible shelf life do not disturb polythene sleeve until you are ready to use.
- · Store where there are no harmful gases containing sulphur or chlorine.



Mouser Electronics

Authorized Distributor

Click to View Pricing, Inventory, Delivery & Lifecycle Information:

TE Connectivity: CGSSL3R015J