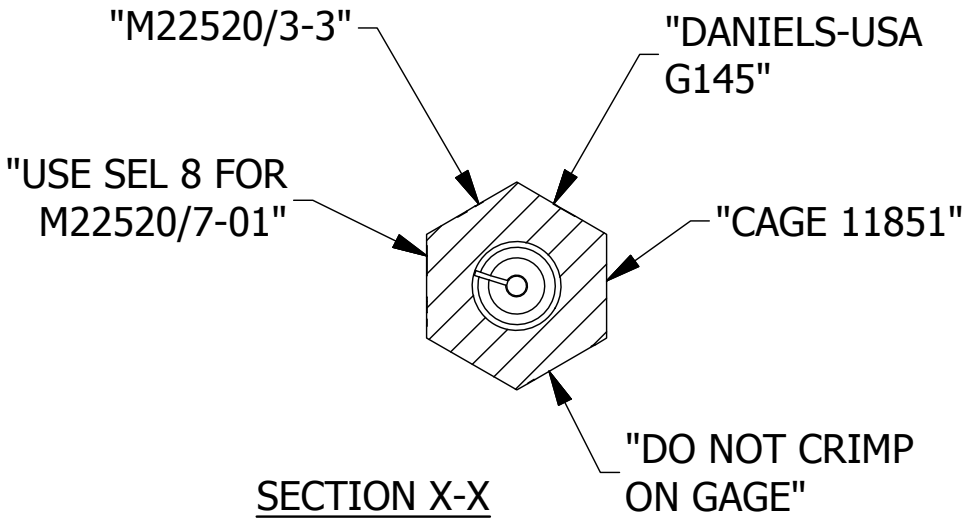
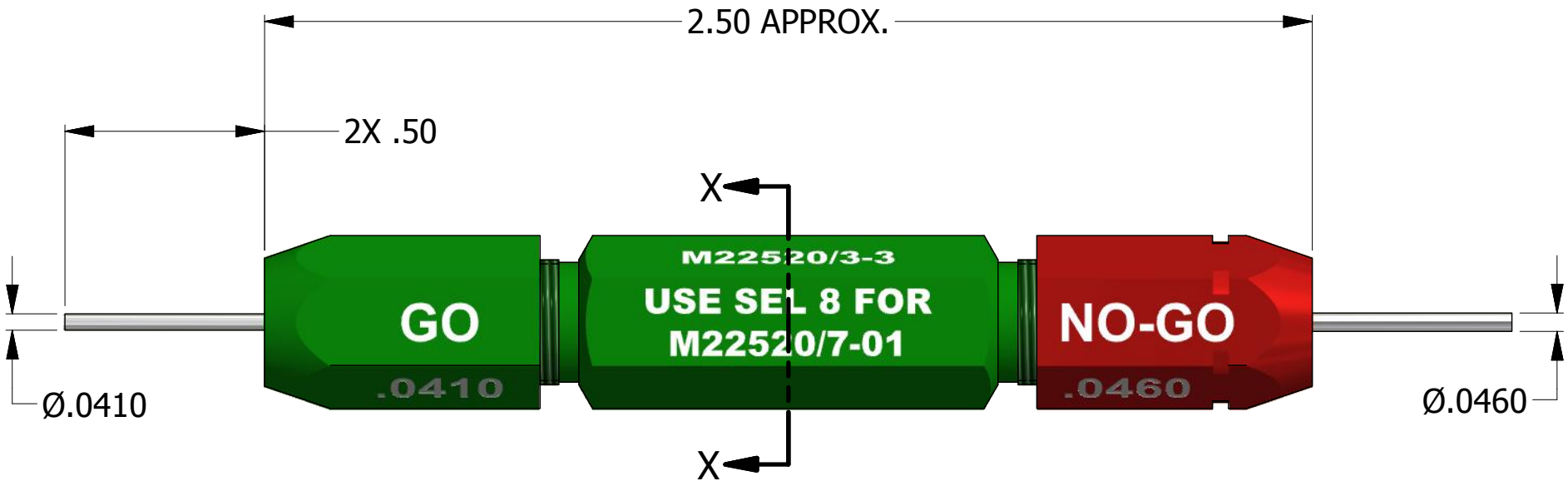



USERS MUST ASSURE THEY ARE
USING THE CORRECT REVISION.

REVISIONS						
REV	ECO NO.	DESCRIPTION	BY	DATE	APP'D BY	DATE
2		REDRAWN ON CAD	D.A.D.	10/16/1997	DE	10/16/1997
3	24190	UPDATED & REDRAWN	TonyD	3/8/2016		



**UNCONTROLLED DOCUMENT
WILL NOT BE UPDATED**

DIMENSIONS IN INCHES - UNLESS OTHERWISE SPECIFIED

MATERIAL	ITEM	PART NO.	QTY.	DESCRIPTION / REMARKS	
				DRN.	DATE
				CHK'D.	DATE
N/A	MGS	8/26/1984		 DANIELS MANUFACTURING CORP. ORLANDO, FLORIDA CAGE 11851	
RESTRICTED & CONFIDENTIAL CONFIDENTIAL PROPERTY OF DANIELS MANUFACTURING CORP. NOT TO BE DISCLOSED TO OTHERS. REPRODUCTION OR USED FOR ANY OTHER PURPOSE EXCEPT AS AUTHORIZED IN WRITING BY DANIELS MANUFACTURING. MUST BE RETURNED TO DANIELS MANUFACTURING CORP. ON COMPLETION OF ORDER OR PURPOSES FOR WHICH LENT.		HEAT TREAT	N/A	NOTE: THIS DRAWING IS AN OUTLINE DRAWING OF THE RESPECTIVE DMC PART NUMBER INDICATED. ACTUAL DMC PART NUMBER IS CAD PART NUMBER WITHOUT THE "-ENV" SUFFIX	
CREATED FROM AN INVENTOR MODEL. CHANGES MUST BE REFLECTED IN THE 3D PART		FINISH	N/A	TITLE GO/NO-GO GAGE M22520/3-3 ENVELOPE DRAWING	
DO NOT SCALE DRAWING				WHERE USED:	
				SIZE	SCALE
				B	2.5X
				CAD P/N	SHEET
				G145-ENV	1 OF 1
				DWG. NO.	REV.
				G145	3