XUB0BKSNM12T



Main

Range of product	OsiSense XU
Series name	General purpose multimode
Electronic sensor type	Photo-electric sensor transmitter
Sensor name	XUB
Sensor design	Cylindrical M18
Detection system	Thru beam
Material	Metal
Line of sight type	Axial
Type of output signal	Discrete
Supply circuit type	DC
Wiring technique	3-wire
Electrical connection	1 male connector M12, 4 pins
Product specific application	-
Emission	Infrared thru beam
[Sn] nominal sensing distance	65.62 ft (20 m) thru beam need a receiver

Complementary

oompicinental y		
Enclosure material	Nickel plated brass	
Lens material	PMMA	
Maximum sensing distance	98.43 ft (30 m) thru beam	
Output type	Solid state	
Add on input	Test by emission breaking	
Wire insulation material	PvR	
Status LED	1 LED (green) supply on	
[Us] rated supply voltage	1224 V DC with reverse polarity protection	
Supply voltage limits	1036 V DC	
Switching capacity in mA	<= 100 mA (overload and short-circuit protection)	
Switching frequency	<= 250 Hz	
Voltage drop	1.5 V (closed state)	
Current consumption	20 mA (no-load)	
Delay first up	< 200 ms	
Delay response	< 2 ms	
Delay recovery	< 2 ms	
Setting-up	Without sensitivity adjustment	
Diameter	0.71 in (18 mm)	
Length	2.99 in (76 mm)	
Product weight	0.12 lb(US) (0.055 kg)	

Environment

product certifications	CE CSA UL	
ambient air temperature for operation	-13131 °F (-2555 °C)	
ambient air temperature for storage	-40158 °F (-4070 °C)	
vibration resistance	7 gn, amplitude = +/- 1.5 mm (f = 1055 Hz) conforming to IEC 60068-2-6	
shock resistance	30 gn (duration = 11 ms) conforming to IEC 60068-2-27	
IP degree of protection	IP65 double insulation conforming to IEC 60529 IP67 double insulation conforming to IEC 60529 IP69K double insulation conforming to DIN 40050	

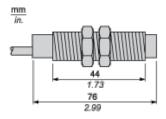
Offer Sustainability

Not Green Premium product	Not Green Premium product
Compliant - since 0821 - Schneider Electric declaration of conformity	Compliant - since 0821 - Schneider Electric declaration of conformity
Reference not containing SVHC above the threshold	Reference not containing SVHC above the threshold
WARNING: This product can expose you to chemicals including:	WARNING: This product can expose you to chemicals including:
Diisononyl phthalate (DINP), which is known to the State of California to cause cancer, and	Diisononyl phthalate (DINP), which is known to the State of California to cause cancer, and
Di-isodecyl phthalate (DIDP), which is known to the State of California to cause birth defects or other reproductive harm.	eDi-isodecyl phthalate (DIDP), which is known to the State of California to cause birth defects or other reproductive harm.
For more information go to www.p65warnings.ca.gov	For more information go to www.p65warnings.ca.gov

Contractual warranty

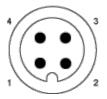
Warranty period 18 months

Dimensions



Wiring Schemes

M12 Connector



1: (+)

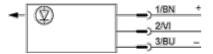
2: Beam break input (1)

3: (-)

4: OUT/Output

(1) Beam break input on thru-beam transmitter only

Thru-beam Transmitter



BN: Brown
BU: Blue
BK: Black
Input 2/VI:

- not connected: beam made

- connected to -: beam broken

Detection Curves

With Thru-beam Accessory (Thru-beam)



