ZB5AZ1024



Main

Range of product	Harmony XB5		
Product or component type	Complete body/contact assembly		
Device short name	ZB5		
Fixing collar material	Plastic		
Sale per indivisible quantity	1		
Head type	Standard		
Contacts type and composition	1 NC		
Contact operation	Slow-break		
Contact block type	Single		
Connections - terminals	Plug-in connector		

Complementary

Complementary					
CAD overall width	1.18 in (30 mm)				
CAD overall height	1.65 in (42 mm)				
CAD overall depth	1.26 in (32 mm)				
Terminals description ISO n°1	(11-12)NC				
Product weight	0.04 lb(US) (0.018 kg)				
Device composition	Body Fixing collar				
Contacts usage	Standard contacts				
Positive opening	With positive opening conforming to EN/IEC 60947-5-1 appendix K				
Operating travel	0.06 in (1.5 mm) (NC changing electrical state) 0.17 in (4.3 mm) (total travel)				
Operating force	2 N (NC changing electrical state)				
Mechanical durability	10000000 cycles				
Contacts material	Silver alloy (Ag/Ni)				
Short-circuit protection	4 A cartridge fuse type gG conforming to EN/IEC 60947-5-1				
[Ith] conventional free air thermal current	10 A conforming to EN/IEC 60947-5-1				
[Ui] rated insulation voltage	250 V (degree of pollution: 3) conforming to EN 60947-1				
[Uimp] rated impulse withstand voltage	4 kV conforming to EN 60947-1				
[le] rated operational current	3 A at 240 V, AC-15, A300 conforming to EN/IEC 60947-5-1 6 A at 120 V, AC-15, A300 conforming to EN/IEC 60947-5-1 0.1 A at 250 V, DC-13, R300 conforming to EN/IEC 60947-5-1 0.22 A at 125 V, DC-13, R300 conforming to EN/IEC 60947-5-1				
Electrical durability	1000000 cycles, AC-15, 1 A at 230 V, operating rate: <= 3600 cyc/h, load factor: 0.5 conforming to EN/IEC 60947-5-1 appendix C 1000000 cycles, AC-15, 1.5 A at 120 V, operating rate: <= 3600 cyc/h, load factor: 0.5 conforming to EN/IEC 60947-5-1 appendix C 1000000 cycles, AC-15, 3 A at 24 V, operating rate: <= 3600 cyc/h, load factor: 0.5 conforming to EN/IEC 60947-5-1 appendix C 1000000 cycles, DC-13, 0.15 A at 110 V, operating rate: <= 3600 cyc/h, load factor: 0.5 conforming to EN/IEC 60947-5-1 appendix C 1000000 cycles, DC-13, 0.4 A at 24 V, operating rate: <= 3600 cyc/h, load factor: 0.5 conforming to EN/IEC 60947-5-1 appendix C				
Electrical reliability	Λ < 10exp(-6) at 5 V, 1 mA in clean environment conforming to EN/IEC 60947-5-4 Λ < 10exp(-8) at 17 V, 5 mA in clean environment conforming to EN/IEC 60947-5-4				

Environment

ТН	
-40158 °F (-4070 °C)	
-40158 °F (-4070 °C)	
IP20 conforming to IEC 60529	
	-40158 °F (-4070 °C) -40158 °F (-4070 °C)

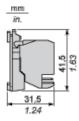
standards	EN/IEC 60947-1 EN/IEC 60947-5-1 EN/IEC 60947-5-4 JIS C 4520 UL 508 CSA C22.2 No 14	
product certifications	BV CSA DNV GL LROS (Lloyds register of shipping) RINA UL	
vibration resistance	5 gn (f = 2500 Hz) conforming to IEC 60068-2-6	
shock resistance	30 gn (duration = 18 ms) half sine wave acceleration conforming to IEC 60068-2-27 50 gn (duration = 11 ms) half sine wave acceleration conforming to IEC 60068-2-27	

Offer Sustainability

WARNING: This product can expose you to chemicals including:	WARNING: This product can expose you to chemicals including:			
Nickel compounds, which is known to the State of California to cause cancer, and	Nickel compounds, which is known to the State of California to cause cancer, and			
Di-isodecyl phthalate (DIDP), which is known to the StateDi-isodecyl phthalate (DIDP), which is known to the State of California to cause birth of California to cause birth defects or other reproductive defects or other reproductive harm.				
For more information go to www.p65warnings.ca.gov	For more information go to www.p65warnings.ca.gov			

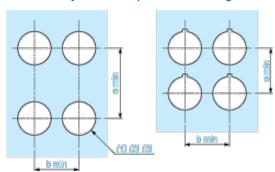
Contractual warranty

Dimensions



Panel Cut-out for Pushbuttons, Switches and Pilot Lights (Finished Holes, Ready for Installation)

Connection by Screw Clamp Terminals or Plug-in Connectors or on Printed Circuit Board

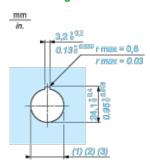


- (1) Diameter on finished panel or support
- (2) For selector switches and Emergency stop buttons, use of an anti-rotation plate type ZB5AZ902 is recommended.
- (3) Ø22.5 mm recommended (Ø22.3 $_{0}^{+0.4}$) / Ø0.89 in. recommended (Ø0.88 in. $_{0}^{+0.016}$)

a in mm	a in in.	b in mm	b in in.
40	1.57	30	1.18
45	1.77	32	1.26
	40	40 1.57	40 1.57 30



Detail of Lug Recess



- (1) Diameter on finished panel or support
- (2) For selector switches and Emergency stop buttons, use of an anti-rotation plate type ZB5AZ902 is recommended.
- (3) Ø22.5 mm recommended (Ø22.3 $_{0}^{+0.4}$) / Ø0.89 in. recommended (Ø0.88 in. $_{0}^{+0.016}$)