



Type MPR Series

Type MPR Series



This small size non-inductive, high power resistor is an innovative and significant first for Tyco Electronics. Occupying a standard T0220 package it is ideally suited to positions where high power dissipation, small size and tight tolerance are key design requirements.

This series is an ideal solution for the output side of high speed pulse generators, a surge absorption resistor in switch mode power supplies and for monitors, display terminals, scientific workstations and other brown and white goods.

Key Features

- Small Size (T0220 Package)
- Easy to Mount
- Non Inductive
 High Frequency Re
- High Frequency Range up to 300MHz
- Temperature Range -55°C to +155°C
- High Power 20W with Suitable Heatsink
- Voltage Proof 2000V dc
- Non Flammable

Characteristics -Electrical

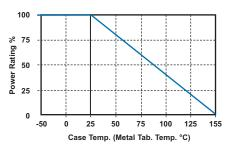
Resistance Range:	R22 - R91	1R0 - 9R1	10R - 51K	
Resistance Tolerance:	5%	5%	1% / 5%	
Temp. Coefficient of Resistance (TCR):	250ppm/°C	100ppm/°C	50ppm/°C	
Rated Power (on Suitable Heatsink):	20 Watts			
Rated Power (W/O Heatsink):	2 Watts * (See note below)			
Equivalent Parallel Capacitance:	1.0 pF			
Maximum Operating Voltage:	500V dc			
Withstand Voltage:	2000 V dc (Between terminals and heatsink)			
Operating Temperature Range:	-55°C to +155°C			
Rated Ambient Temperature:	-25°C to +40°C			

* With a 5.8°C watt heatsink or better at a 25°C ambient temperature, 20 watts can be dissipated A larger heatsink will allow the resistor to run at a lower temperature.

Characteristics -Mechanical

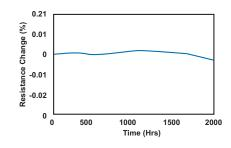
	Test Condition	Specification
Life (Rated Power):	40°C, rated power, 90 min-on, 30 min off, 1000 hours	∆R ± (1.0% + 0.05 ohm)
Life (Moisture Load):	60°C, 90 - 95% RH, rated power, 90 min ON 30 min OFF, 1000 hours	∆R ± (1.0% + 0.05 ohm)
Temperature Cycling:	Room temp > -55°C 30 min > RT, 10 min ± 120°C 30 min > RT 10 min, 5 cycles	∆R ± (0.25% + 0.05 ohm)
Short Time Overload:	Rated voltage x 2.5, 5sec	∆R ± (0.25% + 0.05 ohm)
Soldering Heat:	350°C solder pot, 3sec	∆R ± (1.0% + 0.05 ohm)
Insulation Resistance:	DC 100 V, 1 min	Over 1000M ohm
Vibration:	10 - 50 Hz, 1 min, 20G, X-Y-Z 1 hour	∆R ± (0.5% + 0.05 ohm)

Power Derating Curve



Load Life in High Temperature & Humidity

(70°C 95% DC Rated Power x 0.1) Continuous



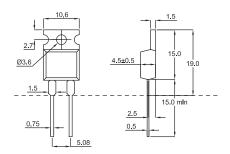
Dimensions are in millimetres unless otherwise specified. Specifications subject to change.





Type MPR Series

Dimensions



PCB Piercing Plan



low to Order				
MPR	20	C	680R	J
Common Part	Wattage Rating @ 25°C with Heatsink	Temp. Coefficient of Resistance	Resistance Value	Tolerance
MPR - High Power Film Resistor	20 - 20 Watts	C - 50ppm/°C A - 100ppm/°C H - 250ppm/°C	(100 milliohms) R10 1 ohm (1000 millohms) 1R0 1K ohm (1000 ohms) 1K0	F - 1% J - 5%

Dimensions are in millimetres unless otherwise specified.

Mouser Electronics

Authorized Distributor

Click to View Pricing, Inventory, Delivery & Lifecycle Information:

TE Connectivity: MPR20R47