



Type MPR Series

Type MPR Series



This small size non-inductive, high power resistor is an innovative and significant first for Tyco Electronics. Occupying a standard T0220 package it is ideally suited to positions where high power dissipation, small size and tight tolerance are key design requirements.

This series is an ideal solution for the output side of high speed pulse generators, a surge absorption resistor in switch mode power supplies and for monitors, display terminals, scientific workstations and other brown and white goods.

Key Features

- Small Size (T0220 Package)
- Easy to Mount
- Non Inductive
 High Frequency Re
- High Frequency Range up to 300MHz
- Temperature Range -55°C to +155°C
- High Power 20W with Suitable Heatsink
- Voltage Proof 2000V dc
- Non Flammable

Characteristics -Electrical

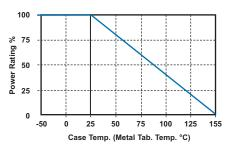
| Resistance Range: | R22 - R91 | 1R0 - 9R1 | 10R - 51K | |
|--|--|-----------|-----------|--|
| Resistance Tolerance: | 5% | 5% | 1% / 5% | |
| Temp. Coefficient of Resistance (TCR): | 250ppm/°C | 100ppm/°C | 50ppm/°C | |
| Rated Power (on Suitable Heatsink): | 20 Watts | | | |
| Rated Power (W/O Heatsink): | 2 Watts * (See note below) | | | |
| Equivalent Parallel Capacitance: | 1.0 pF | | | |
| Maximum Operating Voltage: | 500V dc | | | |
| Withstand Voltage: | 2000 V dc (Between terminals and heatsink) | | | |
| Operating Temperature Range: | -55°C to +155°C | | | |
| Rated Ambient Temperature: | -25°C to +40°C | | | |
| | | | | |

* With a 5.8°C watt heatsink or better at a 25°C ambient temperature, 20 watts can be dissipated A larger heatsink will allow the resistor to run at a lower temperature.

Characteristics -Mechanical

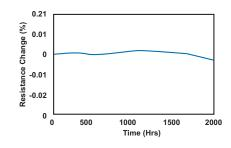
| | Test Condition | Specification |
|------------------------|--|-------------------------|
| Life (Rated Power): | 40°C, rated power, 90 min-on, 30 min off, 1000 hours | ∆R ± (1.0% + 0.05 ohm) |
| Life (Moisture Load): | 60°C, 90 - 95% RH, rated power, 90 min ON 30 min OFF, 1000 hours | ∆R ± (1.0% + 0.05 ohm) |
| Temperature Cycling: | Room temp > -55°C 30 min > RT, 10 min ± 120°C 30 min > RT 10 min, 5 cycles | ∆R ± (0.25% + 0.05 ohm) |
| Short Time Overload: | Rated voltage x 2.5, 5sec | ∆R ± (0.25% + 0.05 ohm) |
| Soldering Heat: | 350°C solder pot, 3sec | ∆R ± (1.0% + 0.05 ohm) |
| Insulation Resistance: | DC 100 V, 1 min | Over 1000M ohm |
| Vibration: | 10 - 50 Hz, 1 min, 20G, X-Y-Z 1 hour | ∆R ± (0.5% + 0.05 ohm) |
| | | |

Power Derating Curve



Load Life in High Temperature & Humidity

(70°C 95% DC Rated Power x 0.1) Continuous



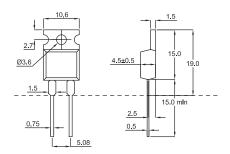
Dimensions are in millimetres unless otherwise specified. Specifications subject to change.





Type MPR Series

Dimensions



PCB Piercing Plan



| low to Order | | | | |
|-----------------------------------|-------------------------------------|--|--|------------------|
| MPR | 20 | C | 680R | J |
| Common Part | Wattage Rating @ 25°C with Heatsink | Temp. Coefficient of Resistance | Resistance Value | Tolerance |
| MPR - High Power Film Resistor | 20 - 20 Watts | C - 50ppm/°C A - 100ppm/°C H - 250ppm/°C | (100 milliohms) R10 1 ohm (1000 millohms) 1R0 1K ohm (1000 ohms) 1K0 | F - 1% J - 5% |

Dimensions are in millimetres unless otherwise specified.

Mouser Electronics

Authorized Distributor

Click to View Pricing, Inventory, Delivery & Lifecycle Information:

TE Connectivity:

MPR20C470RJ MPR20A2R2J MPR20H33RJ MPR20A1R0J MPR20A2R7J MPR20H12KJ MPR20H27KJ MPR20A6R8J MPR20H15KJ MPR20H1K0J MPR20C20RF MPR20C1K0J MPR20C18RJ MPR20C120RJ MPR20C75RJ MPR20C33KJ MPR20C22RJ MPR20C10RJ MPR20C200RJ MPR20H10RJ MPR20C100RF MPR20C2K2J MPR20C330RJ MPR20H47RJ